

INVESTOR
PRESENTATION 2024

VALUE-ADD
REAL ESTATE
SOLUTIONS





GABETTI GROUP

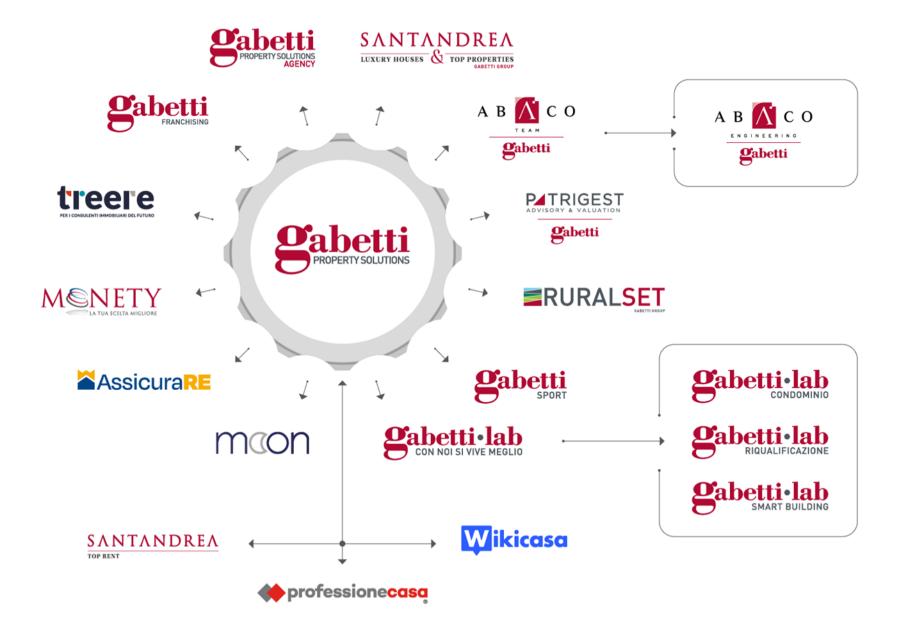
Our Group – active for over seventy years – is listed on the stock market since 1990 and included in the register of historic Italian brands

MISSION:

To be Italy's leading **full-service provider** of real estate services. We are a **real estate company** operating throughout **Italy**.



GROUP STRUCTURE





KEY FIGURES



















OUR OFFICES

We are the only company with offices in all major Italian cities, providing expert advice and full-service real estate services.

2 &

HEADQUARTERS

17 •

27.

REGIONAL OFFICES

GABETTI CORPORATE

FRANCHISE AGENCIES



GABETTI CORPORATE FRANCHISE AGENCIES

ANGRI BASSANO DEL GRAPPA BENTIVOGLIO (BO) **BRESCIA** BRINDISI CAGLIARI-VILLANOVA CASERTA CASSANO D'ADDA CASTEL DI SANGRO CATTOLICA **FERRARA** LECCO MERATE **MESTRE** MODENA MONTESILVANO MUGNANO **PALERMO** PERUGIA **PESCARA PIACENZA** PONTE SAN NICOLÒ **RAVENNA** RUBANO SERIATE SETTIMO MILANESE VASTO



Gabetti Property Solutions covers all the strategic phases in the real estate value chain, thanks to a wide range of integrated real estate services.

AGENCY & CORPORATE SERVICES







AGENCY LUXURY & TOP PROPERTIES



AGENCY CORPORATE



CAPITAL MARKETS



PORTFOLIO MANAGEMENT



SHORT-TERM RENTALS



HSE AUDITS



PROPERTY & FACILITY



LOANS SERVICES



PRIVATE BANKING



ADVISORY



VALUATION

REAL ESTATE NETWORK SERVICES



REAL ESTATE FRANCHISE



FINANCIAL & INSURANCE SERVICES



CONDOMINIUM NETWORK MANAGEMENT



BUILDING RENOVATION & REMODELING



OUR FIELDS OF ACTIVITY



RESIDENTIAL



RETAIL



OFFICE



SPECIAL BUILDINGS



INDUSTRIAL & LOGISTICS



HOTEL & HOSPITALITY



SPORTS & ENTERTAINMENT



RURAL















RESEARCH DEPARTMENT

Gabetti Group's Research Department performs real-time monitoring of real estate markets.

Its research reports cover real estate markets at both national and local level, with insights on the **Residential** segment – thanks to the detailed data supplied by the Group's extensive network of agencies – and a special focus on the redevelopment market as well as on the **Office**, **Luxury**, **Hotel** and **Industrial & Logistics** segments, and on **Capital Markets**.

9 FOCUS AREAS

25
ANNUAL REPORTS



2022 REVENUE

152.5 MLN

- Operating revenues of € 152.5 million, down 9% compared to € 167.2 million in the same period of the prior year, following regulatory uncertainty in 2022 with regard to tax incentives. Without this effect, revenues would have grown by 22%;
- EBITDA from services equal to € 27.2 million, with positive results across all sectors (€ 18.9 million as at 31 December 2021);
- Group EBIT equal to € 13.2 million, up compared to € 12.3 million at the end of 2021:
- Net income of € 11.6 million, an improvement over the € 8.3 million recorded in 2021.

CONSOLIDATED INCOME STATEMENT **2021 - 2022**

	(Figures in thousands of Euros)		
	2022	2021	
AGENCY and CORPORATE SERVICES			
Revenue from agency activities	21,642	16,921	
Revenue from real estate consulting and technical services	32,024	26,517	
Other income	585	511	
Operating costs and expenses	-48,276	-40,121	
EBITDA AGENCY and CORPORATE SERVICES - (A)	5,975	4,543	
REAL ESTATE NETWORK SERVICES			
Revenue from real estate network franchising	17,068	14,248	
Revenue from condominium and tech network	70,536	100,313	
Revenue from financial network	9,898	8,325	
Other income	697	332	
Operating costs and expenses	-76,687	-107,828	
EBITDA REAL ESTATE NETWORK SERVICES - (B)	21,512	15,390	
EBITDA PARENT COMPANY - (C)	-298	-272	
EBITDA SERVICES - (A+B+C)	27,189	18,946	
EBITDA OTHER BUSINESS - (D)	-412	-270	
GROUP EBITDA - (A+B+C+D)	26,777	18,676	

(Figures in thousands of Euros)



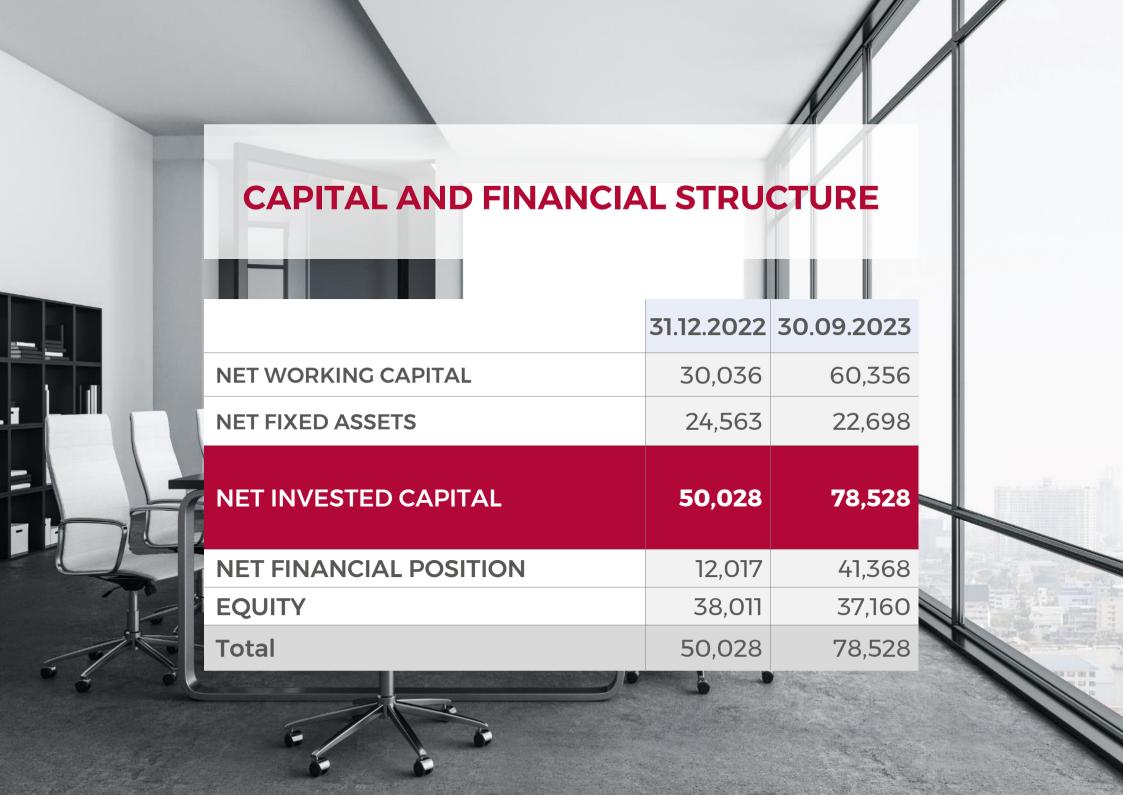


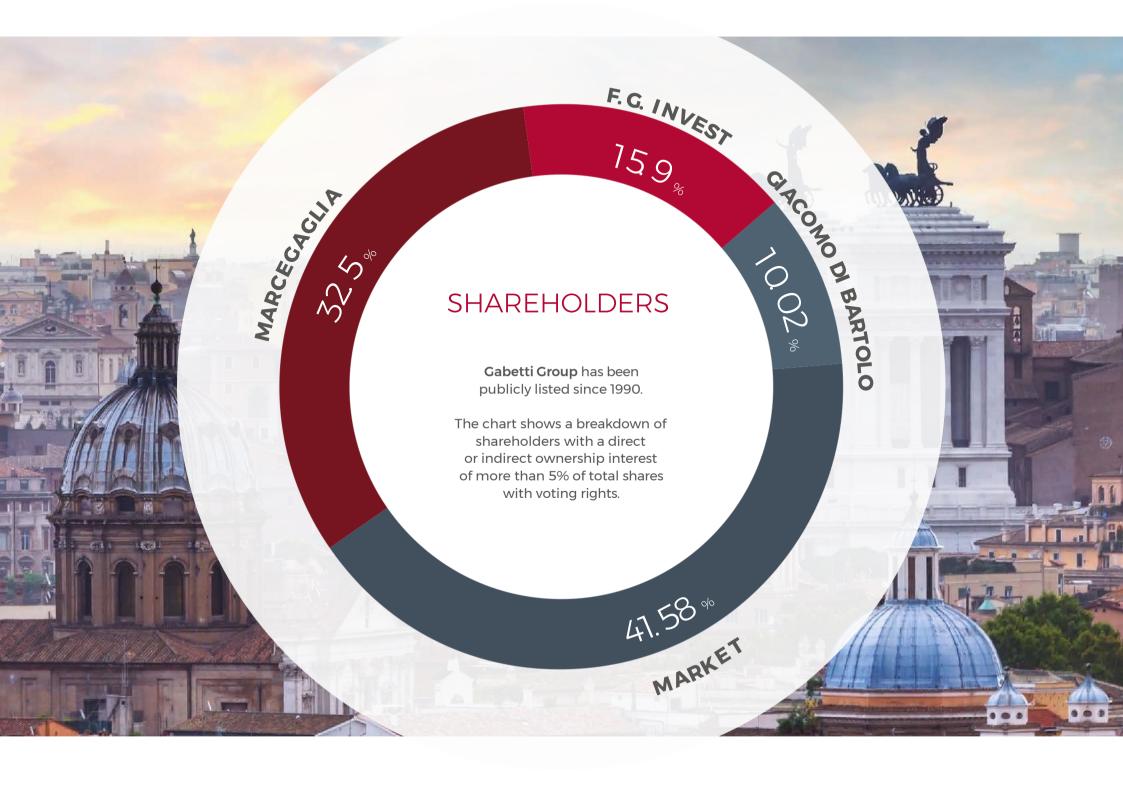
CONSOLIDATED INCOME STATEMENT **Sept 2023**

(Figures in thousands of Euros)		
01.01.2023	01.01.2022	
30.09.2023	30.09.2022	

AGENCY and CORPORATE SERVICES			
Revenue from agency activities	11,055	15,698	
Revenue from real estate consulting and technical services	27,038	23,833	
Other income	371	334	
Operating costs and expenses	-36,183	-35,322	
EBITDA AGENCY and CORPORATE SERVICES - (A)	2,281	4,543	
REAL ESTATE NETWORK SERVICES			
Revenue from real estate network franchising	8,038	13,901	
Revenue from condominium and tech network	62,939	65,013	
Revenue from financial network	7,214	6,832	
Other income	569	477	
Operating costs and expenses	-68,745	-69,077	
EBITDA REAL ESTATE NETWORK SERVICES - (B)	10,015	17,146	
EBITDA PARENT COMPANY - (C)	-575	-124	
EBITDA SERVICES - (A+B+C)	11,721	21,565	
EBITDA OTHER BUSINESS - (D)	-269	-237	
GROUP EBITDA - (A+B+C+D)	11,452	21,328	









STOCK PERFORMANCE

FROM 2020 TO 2022



DAYS OF NAGOZIATION

WE COLLABORATE WITH

















































































































































































Watch our corporate video "Da sempre a fianco dell'Italia"

Visit our <u>linkedin page</u> to keep up to date with our latest news



OFFICES

MILAN • ROME • TURIN • CUNEO • COMO • GENOA • PADUA • BOLOGNA • RAVENNA • FLORENCE • NAPLES • BARI • PALERMO





MILAN HEAD OFFICE

via B. Quaranta, 40 - 20139 Milan - Italy Tel +39 027755.1